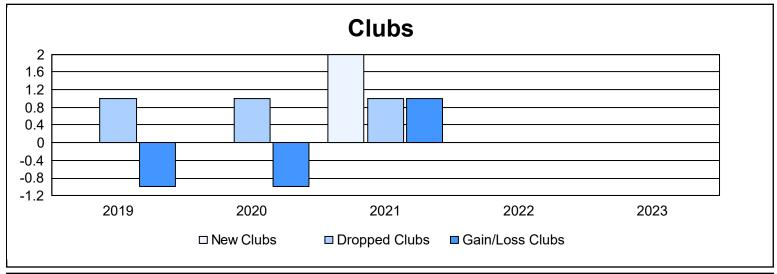
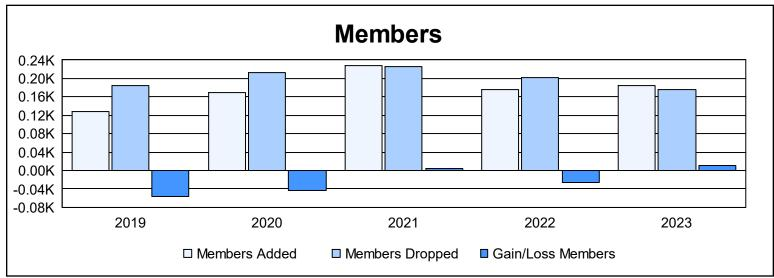
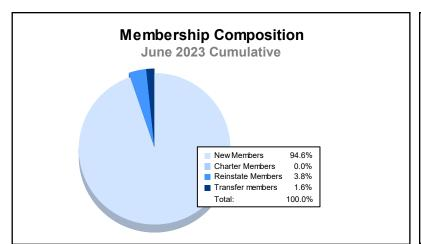
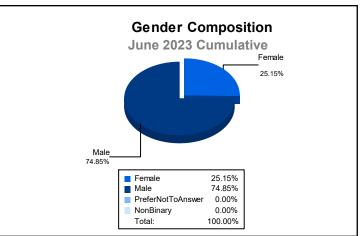
District 27 B2 As of June 2023 Cumulative

Year	New Clubs	Dropped Clubs	Gain/ Loss Clubs	New Members	Charter Members	Reinstate Members	Transfer Members	Total Member Added	Total Members Dropped	Gain/ Loss Members
2018-2019	0	1	-1	115	1	5	7	128	184	-56
2019-2020	0	1	-1	151	0	2	16	169	212	-43
2020-2021	2	1	1	141	81	4	3	229	225	4
2021-2022	0	0	0	158	0	8	9	175	201	-26
2022-2023	0	0	0	175	0	7	3	185	175	10
Average	0	1	0	148	16	5	8	177	199	-22









MBR0065 Page 2 of 2 9/8/2023 4:12:08PM